

Technical Data Sheet

Pressure / Temperature / Humidity / Air Velocity / Airflow / Sound level

CE

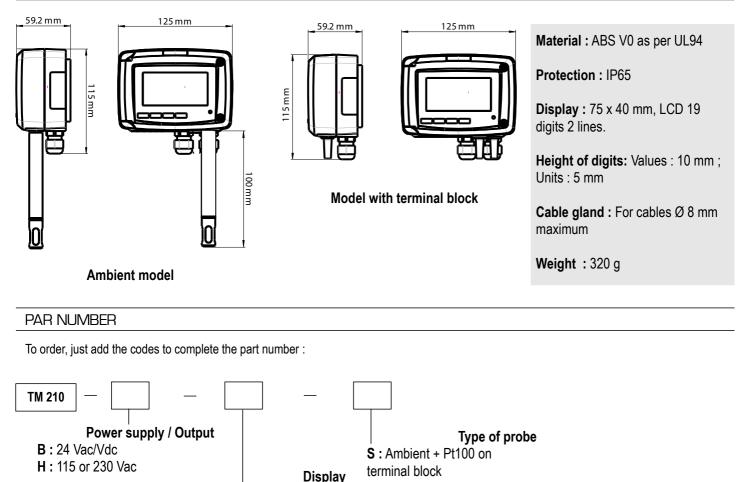
Temperature transmitter **TM 210**



KEY POINTS

- Configurable ranges from 0 to 50 $^\circ\text{C}$ (ambient model) and from -100 to 400 $^\circ\text{C}$ (model with terminal block)
- Possibility of a second remote probe on terminal block
- Display of the minimum and maximum values and trend indicator
- 4 wires analogue outputs 0-5/10 V or 0/4-20 mA
- Alimentation 24 Vdc/Vac ou 115/230 Vac
- ABS V0 IP65 housing, with or without display
- "1/4 turn" system mounting with wall-mount plate

FEATURES OF THE HOUSING



block

B: Two Pt100 on terminal

Example : TM210 - BOS Temperature transmitter, power supply 24 Vac/Vdc, with display et ambient probe

O: With display

N: Without display

TECHNICAL FEATURES

Measuring range	From 0 to +50 °C (ambient model) From -100 to +400 °C (model with terminal block)		
Unit of measurement	°C / °F		
Accuracy*	±0.3 % of reading ±0.25 °C		
Response time	$T_{_{90}} = 0.9$ second for $V_{_{air}} = 1$ m/s		
Resolution	0.1 °C		
Type of sensor	Pt100 1/3 as per DIN IEC751		
Type of fluid	Air and neutral gases		

*All the accuracies indicated in this technical datasheet were stated in laboratory conditions, and can be guaranteed for measurements carried out in the same conditions, or carried out with calibration compensation.

SPECIFICATIONS TECHNIQUES

Power supply	24 Vac / Vdc ±10 % 115 Vac or 230 Vac ±10 %, 50-60 Hz			
Output	2 x 4-20 mA or 2 x 0-20 mA ou 2 x 0-5 V or 2 x 0-10 V (4 wires) Maximum load : 500 Ohms (0/4-20 mA) Minimum load : 1 K Ohms (0-5/10 V)			
Galvanic isolation	Inputs and outputs (models 115 Vac/230 Vac) Outputs (models 24 Vac/Vdc)			
Consumption	5 VA			
Electromagnetical compatibility	EN61326			
Electrical connection	Screw terminal block for cable 2.5 mm ²			
PC communication	Kimo USB-Mini Din cable			
Environment	Air and neutral gases			
Type of fluid	Air and neutral gases			
Operating temperature	From 0 to +50 °C			
Storage temperature	From -10 to +70 °C			


TECHNICAL FEATURES OF THE TEMPERATURE PROBES

Different Pt100 temperature probes are available on the range -100 to +400 °C with different types of contact tip (straight stainless steel, angled stainless steel, with penetration tip...). Please contact us in order to define the type of probe that corresponds to your need.



FUNCTION

Temperature difference : TM210 transmitter can measure up to two temperatures (temperature 1 and temperature 2). When two temperature probes are connected, the transmitter can display the difference between both measured temperatures.



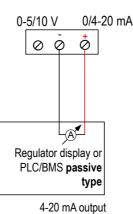
Power supply 24 Vac ⊘~ class II Vac N~ - Pe 0 3 $\odot N$ 230 Vac Vac L~ \odot 0 ØL or -⊙ Pe \otimes 0 N 0 ØΝ Ν \sim 230 Vac L ØL 5 0 Power supply For transmitters with 115 or 230 Vac power supply : 🕂 Ground

۶

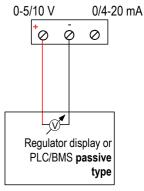
0 Neutral 0 Power supply 115 / 230 Vac Phase 3

Configurations	4-20 mA	0-10 V	0-5 V	0-20 mA
Combinations				

Connection of the output in current 4-20 mA :



Connection of output in voltage 0-10 V :



CONFIGURATION OF THE TRANSMITTERS

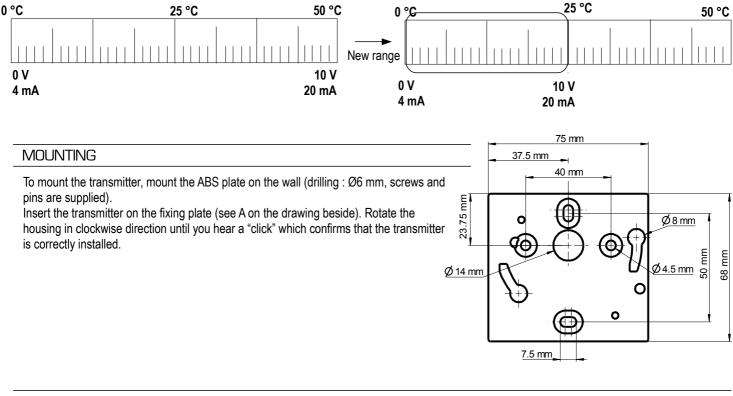
It is possible on the class 210 to configure all the parameters of the transmitter : units, measuring ranges, outputs, channels, calculation functions, etc, via different methods :

- Keypad for models with display : a code-locking system allows to secure the installation (See class 210 user manual).
- Software (optional) on all models. Simple user-friendly configuration. See LCC-SD user manual.

Configurable analogue output :

It is possible to configure your own intermediary ranges Caution : the minimum difference between the high range and the low range is 20.

Configure the range according to your needs : outputs are automatically adjusted to the new measuring range



CALIBRATION

Outputs diagnostic : With this function, you can check with a multimeter (or on a regulator / display, or a PLC / BMS) if the transmitter outputs work properly. The transmitter generates a voltage of 0 V, 5 V and 10 V or a current of 4 mA, 12 mA and 20 mA

Certificate : Class 210 transmitters are supplied with adjusting certificates. Calibration certificates are available as an option.

MAINTENANCE

Please avoid any aggressive solvent. Please protect the transmitter and its probes from any cleaning product containing formalin, that may be used for cleaning rooms or ducts.

OPTIONS AND ACCESSORIES

- LCC-S : configuration software with USB cable
- **Calibration certificate**
- Pt100 temperature probes

www.kimo.fr



EXPORT DEPARTMENT Tel: + 33, 1, 60, 06, 69, 25 - Fax: + 33, 1, 60, 06, 69, 29 e-mail: export@kimo.fr

Distributed by :